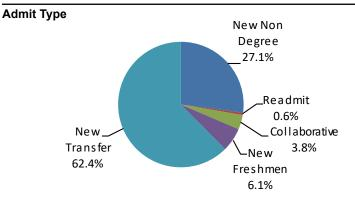
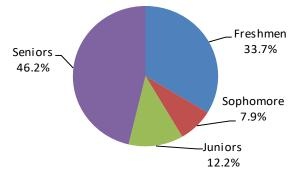
University of North Dakota

Student Profile of Undergraduate Distance-Only Students Enrolled for Fall 2018

Enrollment	Men	Women	Unknown	Total	Percent
Full-Time	99	124	0	223	16.1%
Part-Time	758	402	1	1,161	83.9%
Total	857	526	1	1,384	100.0%



Classification	Men	Women	Unknown	Total	Percent
Freshmen	297	169	0	467	33.7%
Sophomores	64	44	1	109	7.9%
Juniors	90	79	0	169	12.2%
Seniors	406	234	0	640	46.2%
Total	857	526	1	1,384	100.0%
				Freshm	en



Enrollment Type & Credit Hour Production	Enrollme	ent Type	Credit Hour	
Full-Time Part-Time Tota	223 1,161		3,063 5,985	Percent 33.9% 66.1% 100.0%

	Iotal	1,384	100.0%	9,048	100.0%
Race/Ethnicity American Indian Asian Black Hispanic Hawaiian Not Specified Non-resident Alien White 2 or more races			Total	Total 22 24 52 82 3 249 96 804 52 1,384	Percent 1.6% 1.7% 3.8% 5.9% 0.2% 18.0% 6.9% 58.1% 3.8% 100.0%
Age Under 18 18-19 20-21 22-24 25-29 30-34 35-39 40-49 50-64 65 & over			Total	Total 24 72 171 254 296 234 174 124 34 1 1,384	Percent 1.7% 5.2% 12.4% 18.2% 21.4% 16.9% 12.6% 9.0% 2.5% 0.1% 100.0%

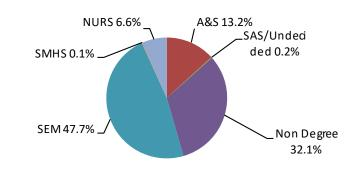
Average Age

29.6

Average Enrolled Credits	6.5
Average Cumulative Grade Point	3.03

Enrollment by College Engineering & Mines Non-degree Arts & Sciences Nursing SAS/Undecided Medicine and Health Sciences	Total 660 444 183 92 3 2	Percent 47.7% 32.1% 13.2% 6.7% 0.2% 0.1%

Total 1,384 100.0%



Total 658 444 85 60 51 34 25 25	Percent 47.5% 32.2% 6.1% 4.3% 3.7% 2.5% 1.8% 0.1%
	658 444 85 60 51 34 25

Residency* North Dakota (incl. Military) Minnesota Non-Resident WUE / WICHE MHEC States	Total 406 77 342 225 280	Percent 29.3% 5.6% 24.7% 16.3% 20.2%
Contiguous St/Prv	53	3.8%
ALDEP	1	0.1%

Total

Total

1,384

1,384

100.0%

100.0%

*References "Residency Code" field on Student Data System

WUE/WICHE: Alaska, Arizona, California, Colorado, Hawaii, Idaho, Montana, Nevada, New Mexico, Oregon, Utah, Washington, Wyoming; Saskatchewan, Manitoba

MHEC States: Illinois, Indiana, Kansas, Michigan, Missouri, Nebraska, Wisconsin

Source: Official Data (4thweek)/Fact Book
Prepared by: Office of University Analytics & Planning
File: s:\profiles\new student profiles\2018\ 2018 Undergraduates Distance Students.indd
Date: April 19, 2020