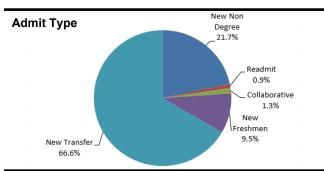
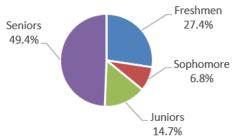
## **University of North Dakota**

## Student Profile of Undergraduate Distance-Only Students Enrolled for Fall 2021

Enrollment	Men	Women	Total	Percent (%)
Part-Time	953	534	1,487	76.1%
Full-Time	224	242	466	23.9%



Classification Freshmen Sophomores Juniors Seniors	Total	Men 288 092 168 629 1,177	Women 247 75 119 335 776	535 167 287 964 1,953	Percent 27.4% 8.5% 14.7% 49.4% 100.0%
	Total				

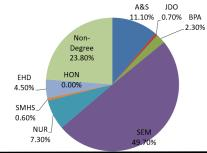


Enrollment Type & Credit Hour Production		Enrollment Type		Credit Hour	
		Total	Percent	Total	Percent
Full-Time Part-Time		466 1,487	23.9% 76.1% 100.0%	6,381 8,366	43.3% 56.7%
	Total	1,953	100.0%	14,747	100.0%

Dece/Ethnicity	Total	Percent
Race/Ethnicity		3.6%
2 or more races	70	
American Indian	25	1.3%
Asian	35	1.8%
Black	78	4.0%
Hawaiian	2	0.1%
Hispanic	144	7.4%
Not Specified	308	15.8%
Non-resident Alien	118	0.1%
White	1,173	60.1%
Total	1,953	100.0%

AGE		Total	Percent
Under 18		43	2.2%
18-19		98	5.0%
20-21		220	11.3%
22-24		337	17.3%
25-29		398	20.4%
30-34		326	16.7%
35-39		251	12.8%
40-49		203	10.4%
50-64		68	3.5%
65 & over		4	0.2%
N/A		5	0.3%
	Total Average Age	1,953 30.2	100.00%

Enrollment by College	Total	Percent
Arts & Sciences	217	11.1%
Aerospace Sciences, JDO	13	0.7%
Business & Public Administration	45	2.3%
Engineering & Mines	972	49.7%
Nursing	142	7.3%
Medicine & Health Science	11	0.6%
Education & Human Development	88	4.5%
Honors	0	0.0%
Non Degree	465	23.8%
Total	1 053	100 0%



Highest Enrolled Program	Areas	Total	Percent
Engineering		917	46.95%
NonDegr		1.513	23.81%
Public Ădmin&Social Serv Pr	of	1,328	5.94%
Psychology		1,111	5.33%
Health Professions		465	3.12%
CompInfoSci		460	2.92%
Humanities		439	2.66%
Education		357	2.25%
Business		267	2.10%
Communication/Journalism		234	1.64%
Social Sciences		222	1.28%
Parks,Rec,Leisure,& fitness s	studies	211	1.13%
Aviation		180	0.67%
ForeignLang		157	0.15%
Mathematics&Stats		157	1.05%
	Total	1,953	100.00%

Residency*		Total	Percent
North Dakota		357	18.3%
North Dakota Military		289	14.8%
Minnesota		123	6.3%
Contiguous St/Prv		55	2.8%
WUE/WICHE		251	12.8%
Non-Resident		480	24.6%
MHEC States		298	15.3%
ND Grad/ Alum Dep		1	0.1%
INTER		99	5.1%
	Total	1,953	100.0%

<sup>\*</sup>References Residency Code" field on Student Data System

WUE/WICHE: Alaska, Arizona, California, Colorado, Hawaii, Idaho, Montana, Nevada, New Mexico, Oregon, Utah, Washington, Wyoming; Saskatchewan, Manitoba

Source: Official Data (4thweek)/Fact Book

Prepared by: Office of University Analytics & Planning

File: s:\profiles\new student profiles\2021\2021 New Freshmen.pub.

Date: December 22, 2021

